

QUALITY YOU CAN FEEL

As a leading supplier of cutting-edge, intelligently-designed products, Deeplas is at the forefront of design and innovation.

We offer multi-product solutions for every part of the home, as well as a unique colour collection for each system and profile, which means there's a shade to fit even the most demanding installation.

The Deeplas range allows extensive choice and solutions from the world's premier manufacturer. With high resistance to today's climate and lifestyle, you can be sure of a sound investment.

EXTERIOR

An aesthetically pleasing collection of roofline accessories and cladding can enhance any property and add value and style.



INTERIOR

Ceiling and wall panels along with melamine window boards offer innovative interiors with easy fixing solutions.



STYLE

Innovative design and technical excellence combine in cutting-edge products with lasting appeal.




INNOVATIVE

Deeplas only manufactures the highest quality products. Our calcium organic, dense PVC-U extrusions guarantee robust, attractive, long-life performance.



CONTENTS

ROO	FLINE	6
	Fascia Boards	7
	Capping Boards	13
	Soffit Boards	19
	Ventilation	23
	Pins and Fixings	24
CLAD	DING	26
	Coastline Composite Cladding	28
	Shiplap Cladding	30
	Shiplap Cladding Trims	31
	Tongue & Groove Cladding	32
	Tongue & Groove Cladding Trims	32
	Embossed Cladding	33
	Embossed Cladding Trims	33
INTE	RIOR PRODUCTS	38
	Roomline	39
	Architraves and Skirting	43
WINI	DOW ACCESSORIES	46
	Window Trims	47
	Window Boards	51
	Angles	53
RAIN	WATER	54
	Rainwater	55
	Elegance Cast Iron Effect	67
COLC	OUR OPTIONS	76











CONTENTS

ROOFLINE

Fascia Boards

Capping Boards

Soffit Boards

Ventilation

Pins and Fixings

13

19

23

24

FASCIA BOARDS

Designed for low-maintenance and long-life performance

- Available in three styles:
 Square Edge, Ogee and
 Bullnose to suit different architectural styles
- Strong and robust, and can be fixed directly to rafters
- Manufactured from leadfree calcium organic PVC-U compound – for minimal environmental impact
- Quality assured BBA,
 CSTB accredited and BSI
 Kitemarked product



FASCIA BOARDS

Square Edge Fascia Board

Square Edge Fascia Board 16mm

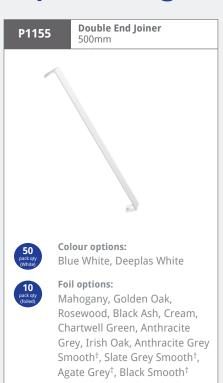
Square Edge fascia boards are ideal for new build and renovation projects




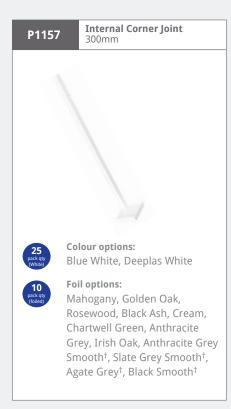
Code	Size	Length	Pack qty	Stillage qty	Colours available
P1186	150mm x 16mm	5m	2	128	Deeplas White, Golden Oak, Rosewood, Black Ash, Cream, Anthracite Grey, Chartwell Green [†]
P1187	175mm x 16mm	5m	2	102	Blue White, Deeplas White, Golden Oak, Rosewood, Black Ash, Chartwell Green, Anthracite Grey, Irish Oak, Anthracite Grey Smooth [†] , Slate Grey Smooth [†] , Agate Grey [†] , Mahogany [†] , Cream [†] , Black Smooth [†]
P1188	200mm x 16mm	5m	2	96	Blue White, Deeplas White, Golden Oak, Rosewood, Black Ash, Cream, Anthracite Grey, Mahogany [†] , Chartwell Green [†]
P1189	225mm x 16mm	5m	2	80	Blue White, Deeplas White, Golden Oak, Rosewood, Black Ash, Anthracite Grey, Mahogany [†] , Cream [†] , Chartwell Green [†]
P1190	250mm x 16mm	5m	2	80	Blue White, Deeplas White, Golden Oak, Rosewood, Black Ash, Anthracite Grey, Anthracite Grey Smooth†, Slate Grey Smooth†, Agate Grey†, Mahogany†, Cream†, Black Smooth†, Chartwell Green†, Irish Oak†
P1168	300mm x 16mm	5m	1	64	Deeplas White, Golden Oak, Rosewood, Black Ash, Anthracite Grey, Cream [†] , Chartwell Green [†]
P1191*	404mm x 16mm	5m	1	30	Blue White, Deeplas White, Golden Oak, Rosewood, Black Ash, Cream, Chartwell Green, Anthracite grey, Anthracite Grey Smooth [†] , Slate Grey Smooth [†] , Agate Grey [†] , Mahogany [†] , Irish Oak [†] , Black Smooth [†]

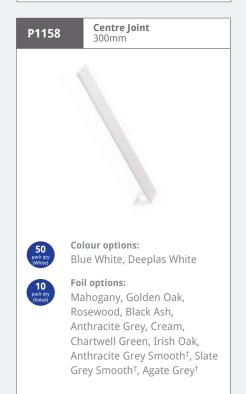
^{*} Please note: This product is double-ended

Square Edge Fascia Board Accessories

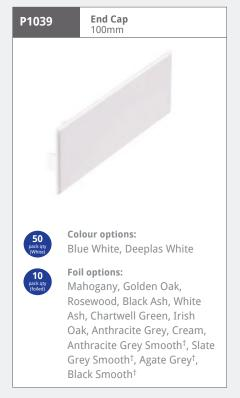












FASCIA BOARDS

Ogee Fascia Board

Ogee Fascia Board 16mm

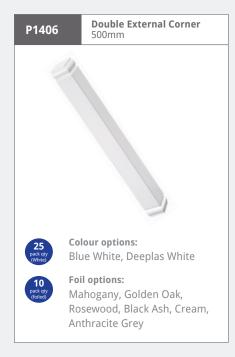
Decorative ogee fascia boards are ideal for new build and renovation projects

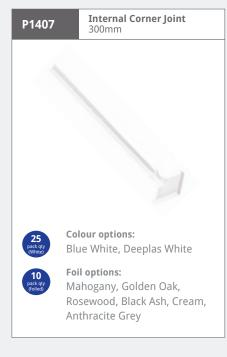


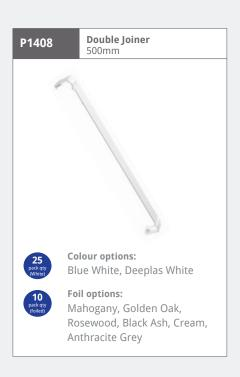
Code	Size	Length	Pack qty	Stillage qty	Colours available
P1192	150mm x 16mm	5m	2	128	Deeplas White
P1193	175mm x 16mm	5m	2	102	Deeplas White, Black Ash [†]
P1194	200mm x 16mm	5m	2	96	Deeplas White
P1195	225mm x 16mm	5m	2	88	Deeplas White, Golden Oak, Rosewood, Black Ash
P1196	250mm x 16mm	5m	2	80	Deeplas White
P1169	300mm x 16mm	5m	1	64	Deeplas White
P1197*	404mm x 16mm	5m	1	30	Deeplas White, Golden Oak, Rosewood, Black Ash, Anthracite Grey

^{*} Please note: This product is double-ended

Ogee Fascia Board Accessories







Bullnose Fascia Board

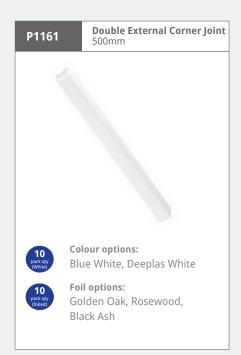
Bullnose Fascia Board 18mm

Curved bullnose fascia boards are ideal for new build and renovation projects

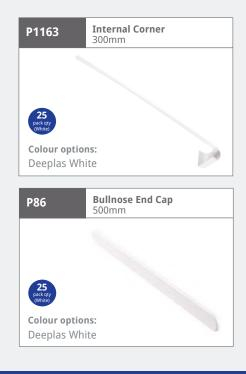


Code	Size	Length	Pack qty	Stillage qty	Colours available
P1260	150mm x 18mm	5m	2	102	Deeplas White
P1261	175mm x 18mm	5m	2	90	Deeplas White, Rosewood, Black Ash [†]
P1262	200mm x 18mm	5m	2	78	Deeplas White, Golden Oak, Rosewood, Black Ash
P1263	225mm x 18mm	5m	2	72	Deeplas White, Rosewood [†]
P1264	250mm x 18mm	5m	2	64	Deeplas White, Golden Oak [†] , Rosewood [†]
P1265	404mm x 18mm	5m	1	30	Deeplas White, Golden Oak, Rosewood, Black Ash

Bullnose Fascia Board Accessories







FASCIA BOARDS

Flat Fascia Board

Flat Fascia Board 16mm

A simpler alternative to standard fascia boards, and ideal for flat roofs and barge boards



Code	Size	Length	Pack qty	Stillage qty	Colours available
P1106	150mm x 16mm	5m	2	128	Deeplas White, Black Ash, Rosewood, Anthracite Grey
P1105	175mm x 16mm	5m	2	102	Deeplas White, Black Ash, Rosewood, Anthracite Grey
P1104	200mm x 16mm	5m	2	96	Deeplas White, Black Ash, Rosewood, Anthracite Grey
P1103	225mm x 16mm	5m	2	80	Deeplas White, Black Ash, Rosewood, Anthracite Grey
P1102	250mm x 16mm	5m	2	80	Deeplas White, Black Ash, Rosewood, Anthracite Grey
P1101	300mm x 16mm	5m	2	64	Deeplas White, Black Ash, Rosewood, Anthracite Grey
P1100	400mm x 16mm	5m	1	30	Deeplas White, Black Ash, Rosewood, Anthracite Grey

CAPPING BOARDS

Easy to fit directly over existing timber fascias

- Available in different styles to suit different architectural styles
- Premium-quality, dense extrusions – for a robust, straight-edged roofline that retains its shape
- Manufactured from lead-free calcium organic PVC-U compound – for minimal environmental impact
- Designed for low-maintenance, long-life performance
- Quality assured BBA,
 CSTB accredited and BSI kitemarked product



CAPPING BOARDS

Square Edge Capping Board

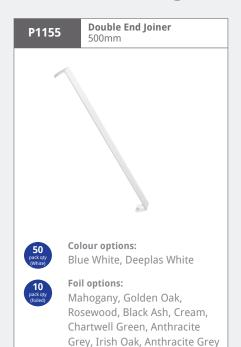
Square Edge Capping Board 9mm

Stylish capping board designed for direct fixing to existing fascia or plywood (providing it is sound)



Code	Size	Length	Pack qty	Stillage qty	Colours available
P1035	150mm x 9mm	5m	2	156	Blue White, Deeplas White, Mahogany, Golden Oak, Rosewood, Black Ash, Anthracite Grey, Cream [†] , Chartwell Green [†]
P1034	175mm x 9mm	5m	2	144	Blue White, Deeplas White, Mahogany, Golden Oak, Rosewood, Black Ash, Cream, Chartwell Green, Anthracite Grey, Irish Oak, White Ash, Anthracite Grey Smooth [†] , Slate Grey Smooth [†] , Agate Grey [†] , Black Smooth [†]
P1026	200mm x 9mm	5m	2	120	Blue White, Deeplas White, Golden Oak, Rosewood, Black Ash, Cream, Anthracite Grey, Chartwell Green [†]
P1032	230mm x 9mm	5m	2	112	Blue White, Deeplas White, Mahogany, Golden Oak, Rosewood, Black Ash, Cream, Chartwell Green, Anthracite Grey
P1579	250mm x 9mm	5m	2	104	Blue White, Deeplas White, Golden Oak, Rosewood, Black Ash, Cream, Chartwell Green, Anthracite Grey, Irish Oak, Anthracite Grey Smooth [†] , Slate Grey Smooth [†] , Agate Grey [†] , Mahogany [†] , Black Smooth [†]
P1027	275mm x 9mm	5m	2	88	Blue White, Deeplas White
P1031	300mm x 9mm	5m	2	80	Blue White, Deeplas White, Golden Oak, Rosewood, Black Ash, Anthracite Grey, Mahogany [†] , Cream [†] , Chartwell Green [†]
P1030	400mm x 9mm	5m	2	55	Blue White, Deeplas White, Mahogany, Golden Oak, Rosewood, Black Ash, Anthracite Grey, Irish Oak, Anthracite Grey Smooth [†] , Slate Grey Smooth [†] , Agate Grey [†] , Cream [†] , Chartwell Green [†] , Black Smooth [†]

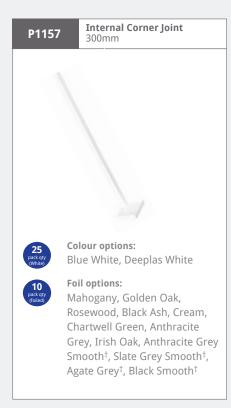
Square Edge Capping Board Accessories

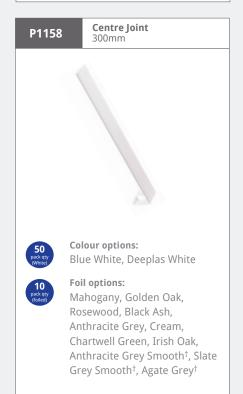



Smooth[†], Slate Grey Smooth[†],

Agate Grey[†], Black Smooth[†]











CAPPING BOARDS

Ogee Capping Board

Ogee Capping Board 9mm

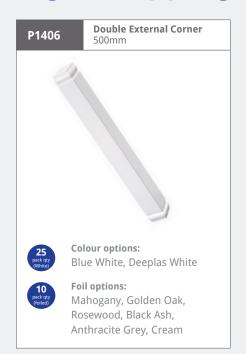
Decorative Ogee Capping Boards are designed for direct fixing to existing fascia or plywood (providing it is sound)

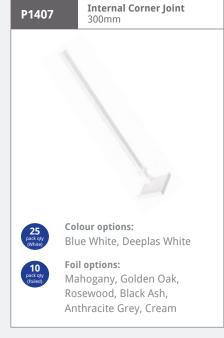


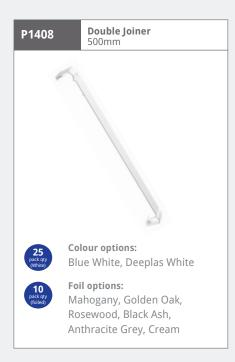
Code	Size	Length	Pack qty	Stillage qty	Colours available
P1400	150mm x 16mm	5m	2	132	Deeplas White
P1401	175mm x 16mm	5m	2	110	Blue White, Deeplas White, Mahogany, Golden Oak, Rosewood, Black Ash, Cream, Anthracite Grey
P1402	200mm x 16mm	5m	2	160	Blue White, Deeplas White, Golden Oak [†] , Black Ash [†]
P1403	225mm x 16mm	5m	2	88	Deeplas White, Mahogany, Golden Oak, Rosewood, Black Ash, Cream, Anthracite Grey, Blue White [†]
P1404	250mm x 16mm	5m	2	76	Deeplas White
P1405*	300mm x 16mm	5m	1	28	Blue White, Deeplas White, Mahogany, Golden Oak, Rosewood, Black Ash, Cream, Anthracite Grey

^{*} Please note: This product is double-ended

Ogee Capping Board Accessories







Hockey Nose Renovation Board

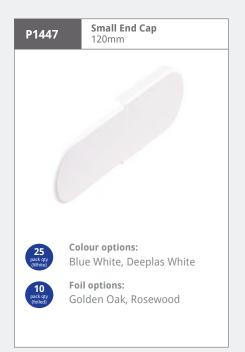
Hockey Nose Renovation Board 8mm

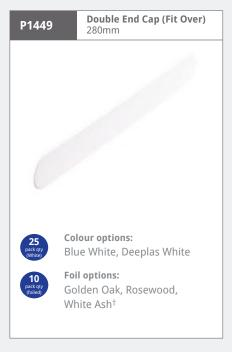


Code	Size	Length	Pack qty	Stillage qty	Colours available
P1450	160mm x 8mm	5m	2	156	Blue White, Deeplas White, Golden Oak, Rosewood
P1451	180mm x 8mm	5m	2	136	Deeplas White, Golden Oak, Rosewood
P1452	210mm x 8mm	5m	2	128	Blue White, Deeplas White, Golden Oak [†] , Rosewood [†]
P1453	240mm x 8mm	5m	2	112	Blue White, Deeplas White, Golden Oak [†] , Rosewood [†]
P1454	260mm x 8mm	5m	2	104	Blue White, Deeplas White, White Ash, Golden Oak [†] , Rosewood [†] , White Ash [†]
P1455*	425mm x 8mm	5m	1	34	Deeplas White, Golden Oak [†] , Rosewood [†]

^{*} Please note: This product is double-ended

Hockey Nose Renovation Board Accessories







TRANSFORM UNDER-USED CONSERVATORIES INTO USABLE LIVING SPACES - 24/7, 365 DAYS A YEAR

NOW INCLUDES Slateskin®

GRP SHEET TILE SYSTEM



slateskin®

The only tile system tested to achieve 5° pitch perfect for lean-to roofs

SLATESKIN GRP SHEET TILES



Now Available

This authentic slate-effect sheet tile allows you to tile upto 50% faster than steel or composite slate tiles.

SLATE GREY

10-YR
GUARANTEE
Conditions apply

SOFFIT BOARDS

Light and easy to handle, our cost-effective soffits offer a fast and efficient solution

- Available in 3 styles: flat, vented and tongue & groove
- Manufactured from our lead-free calcium organic
 PVC-U compound, Deeplas soffit boards have a minimal environmental impact
- Benefit from a low-maintenance design that's been manufactured to last



SOFFIT BOARDS

Flat Soffit Board

Flat Soffit Board 9mm

Complete range of soffit boards are fully compatible with our fascia systems



Code	Size	Length	Pack qty	Stillage qty	Colours available
P1043*	100mm x 9mm	5m	2	360	Blue White, Deeplas White, Mahogany, Golden Oak, Rosewood, Black Ash, Cream, Chartwell Green, Anthracite Grey
P1040*	150mm x 9mm	5m	2	240	Blue White, Deeplas White, Mahogany, Golden Oak, Rosewood, Black Ash, Cream, Chartwell Green, Anthracite Grey
P1107	175mm x 9mm	5m	2	210	Blue White, Deeplas White, White Ash, Golden Oak, Rosewood, Black Ash, Cream, Chartwell Green†, Anthracite Grey, Irish Oak, Anthracite Grey Smooth†, Slate Grey Smooth†, Agate Grey†, Black Smooth†
P1072	200mm x 9mm	5m	2	180	Blue White, Deeplas White, Golden Oak, Rosewood, Black, Anthracite Grey, Cream, Chartwell Green [†]
P1041*	215mm x 9mm	5m	2	180	Blue White, Deeplas White, Golden Oak, Rosewood, Black Ash, Cream, Anthracite Grey, Mahogany [†] , Chartwell Green [†]
P1073	225mm x 9mm	5m	2	150	Blue White, Deeplas White, Black, Anthracite Grey, Golden Oak [†] , Rosewood [†] , Cream [†] , Chartwell Green [†]
P1074	250mm x 9mm	5m	2	148	Blue White, Deeplas White, Golden Oak, Rosewood, Black Ash Cream, Chartwell Green [†] , Anthracite Grey, Irish Oak, Anthracite Smooth [†] , Slate Grey Smooth [†] , Agate Grey [†] , Mahogany [†] , Black Smooth [†]
P1042	300mm x 9mm	5m	2	120	Blue White, Deeplas White, White Ash, Golden Oak, Rosewood, Black Ash, Cream, Anthracite Grey, Mahogany [†] , Chartwell Green [†]
P1075*	400mm x 9mm	5m	2	84	Blue White, Deeplas White, Golden Oak, Rosewood, Black Ash, Chartwell Green†, Anthracite Grey, Anthracite Grey Smooth†, Slate Grey Smooth†, Agate Grey [†] , Mahogany [†] , Cream [†] , Irish Oak [†] , Black Smooth [†]
P1227	450mm x 9mm	5m	1	70	Deeplas White, Golden Oak, Anthracite Grey, Blue White [†] , Rosewood [†] , Cream [†] , Chartwell Green [†]
P1228	500mm x 9mm	5m	1	62	Deeplas White, Rosewood, Anthracite Grey, Blue White [†] , Mahogany [†] , Golden Oak [†]
P1229*	604mm x 9mm	5m	1	60	Blue White, Deeplas White, Golden Oak, Rosewood, Anthracite Grey, Mahogany [†]

^{*} Please note: This product is double-ended

[†]Please note: This is a made-to-order colour

Flat Vented Soffit Board

Flat Vented Soffit Board 9mm



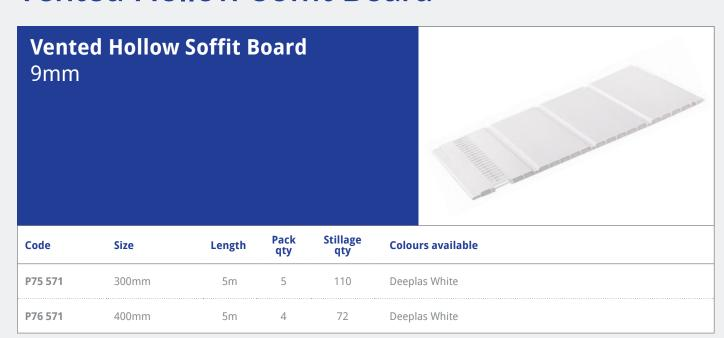
Code	Size	Length	Pack qty	Stillage qty	Colours available
P1043 571	100mm x 9mm	5m	2	360	Deeplas White
P1040 571	150mm x 9mm	5m	2	240	Blue White, Deeplas White
P1107 571	175mm x 9mm	5m	2	204	Deeplas White, Golden Oak, Rosewood, Black Ash, Anthracite Grey, Blue White [†]
P1041 571	215mm x 9mm	5m	2	180	Blue White, Deeplas White, Rosewood, Golden Oak [†] , Black Ash [†]
P1074 571	250mm x 9mm	5m	2	148	Deeplas White, Golden Oak, Rosewood, Black Ash, Anthracite Grey
P1042 571	300mm x 9mm	5m	1	120	Blue White, Deeplas White, Golden Oak, Rosewood, Black Ash, Anthracite Grey
P1075 571	400mm x 9mm	5m	1	84	Blue White, Deeplas White, Golden Oak, Rosewood, Black Ash
P1227 571	450mm x 9mm	5m	1	70	Blue White, Deeplas White
P1229 571	600mm x 9mm	5m	1	60	Deeplas White

Hollow Soffit Board

Holl 9mn	ow Soffit n	Board			
Code	Size	Length	Pack qty	Stillage qty	Colours available
P180	100mm	6m	10	300	Deeplas White
P75	300mm	5m	5	110	Blue White, Deeplas White, Mahogany, Golden Oak, Rosewood, Black Ash, Cream, Anthracite Grey, Irish Oak, Black Smooth [†] , Chartwell Green [†] , Anthracite Grey Smooth [†] , Slate Grey Smooth [†] , Agate Grey [†]
P76	400mm	5m	4	72	Deeplas White, Golden Oak [†] , Rosewood [†]

SOFFIT BOARDS

Vented Hollow Soffit Board

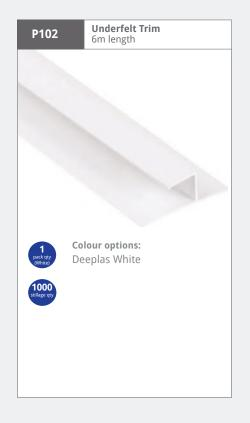



Tongue & Groove Cladding Boards Trims

P108

Joining Section


5m length

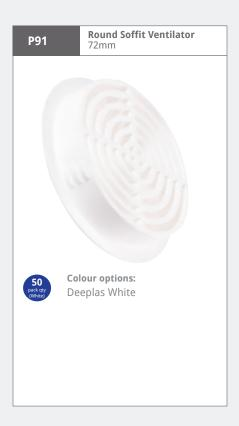




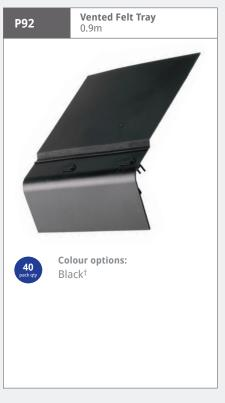


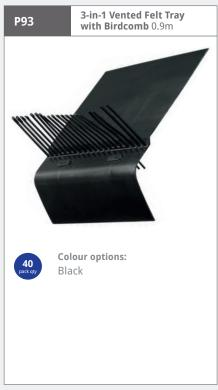
Ventilation Accessories











PINS AND FIXINGS

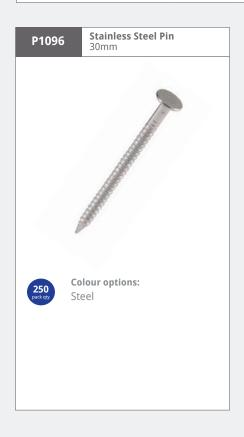
Pins and Fixings

PVC Headed Pins

For a colour-matched fixing solution



Code	Size	Pack qty	Colours available
P1090	30mm	250	Deeplas White, Black, Oak, Irish Oak, Rosewood, Cream, Chartwell Green
P1091	40mm	250	Deeplas White, Black, Oak, Irish Oak, Rosewood, Cream, Chartwell Green, Anthracite Grey
P1092	50mm	100	Deeplas White, Black, Oak, Irish Oak, Rosewood, Cream, Chartwell Green
P1093	65mm	100	Deeplas White, Black, Oak, Irish Oak, Rosewood, Cream, Chartwell Green, Anthracite Grey





TWINSON CLADDING FROM DEEPLAS

ELEGANT, LONG-LASTING CLADDING, WITH RESPECT FOR NATURE

SUSTAINABLY PRODUCED:

100% recyclable material and PEFC Certified, containing wood that grows quickly in continuously replanted forests

INTEGRATED VENTILATION:

Fully ventilated system allowing continuous air flow.

QUICK AND EASY TO INSTALL:

The specially developed patented concealed clips make this outdoor wall cladding quick and easy to install.

FOR MORE INFORMATION CALL: 0800 988 7307



CLADDING

Weather-resistant, attractive, low-maintenance cladding

- Available in four styles:
 Coastline composite, tongue
 & groove, standard shiplap
 and embossed cladding
- Ideal for replacing rotting timber cladding or covering unsightly brickwork
- Manufactured from lead-free calcium organic PVC-U compound
- Offers better thermal insulation than brick, concrete or timber
- Full range of finishing PVC-U trims available



A NEW COMPOSITE CLADDING SYSTEM THAT'LL IMPROVE YOUR BOTTOM LINE



INDEPENDENTLY FIRE TESTED (UK 2018) TO BS EN 13501-1

PATENT PENDING COMPOSITE MATERIAL

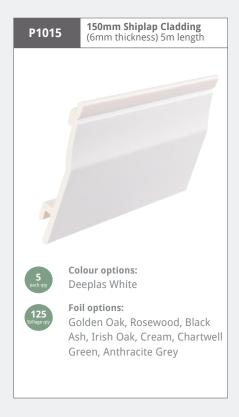
Find out more about the new coastline® lightweight composite cladding range. Call us on:

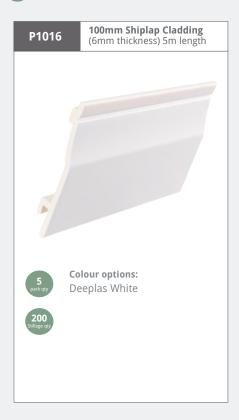
0800 988 7307

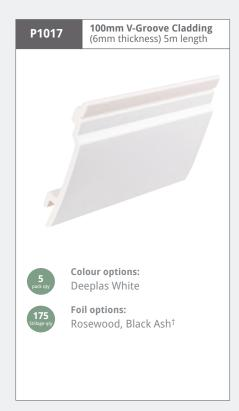


CLADDING BOARDS AND TRIMS

Shiplap Cladding



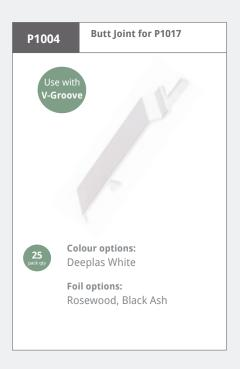




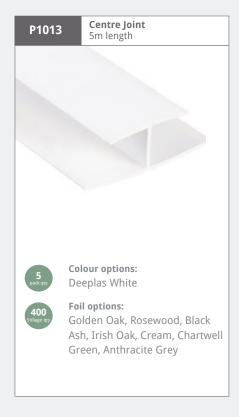
Shiplap Cladding Trims

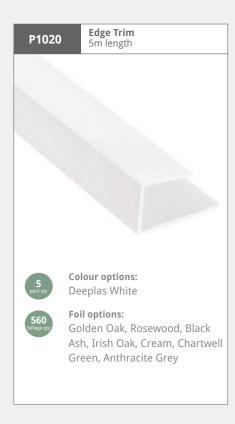








Shiplap Trims









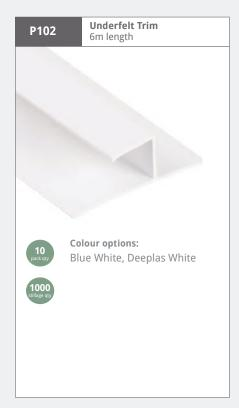


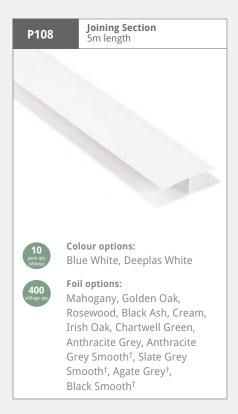


CLADDING BOARDS AND TRIMS

Tongue & Groove Cladding Board and Trims





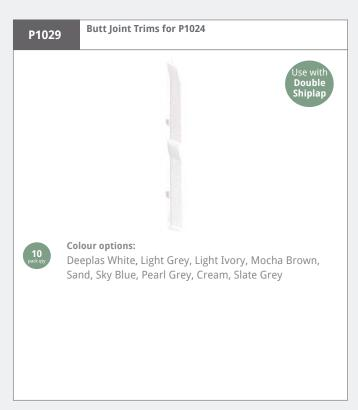




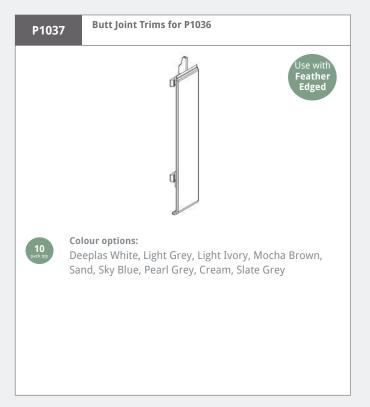


Embossed Cladding Board and Trims



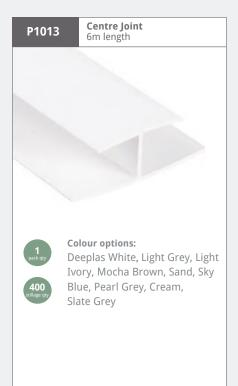


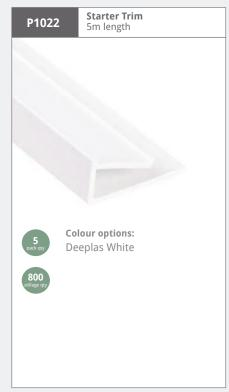




CLADDING BOARDS AND TRIMS

Embossed Cladding Board Trims

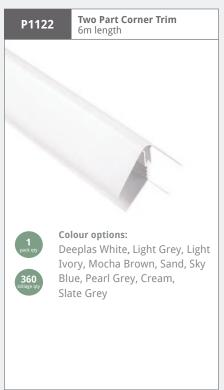












DEEPLAS SHOWER PANELS

THE NO-MESS SOLUTION FOR PERFECTLY FINISHED SHOWER WALLS





For more information visit deeplas.co.uk/skypod

skypod®

Eye-catching, affordable and easy to install pitched PVC-U lantern roofs

THERMALLY BROKEN

RING BEAM

NEW

NOW EVEN MORE FLEXIBILITY WITH TEN STYLES AVAILABLE

There are lots of ways to add light to buildings, but none are as stylish as Skypod pitched PVC-U lantern roofs





For more information call us on 0800 988 7307 today.



CONTENTS

INTERIORS

Roomline

39

Architraves & Skirting

43



ROOMLINE

A range of high quality internal PVC-U products which are low-maintenance and offer great value

- No sanding, painting or treatment — ever!
- Glue-on fitting with standard building adhesives
- No maintenance just wipe clean
- Durable, scratch-resistant finish
- Integral low-voltage cable tidy solution
- Manufactured from recycled PVC-U for minimal environmental impact



ROOMLINE

Ogee Skirting Board

Ogee Skirting Board 15mm **Pack Stillage** Code Size Length **Colours Available** Qty Qty SK100 100mm 5 English Oak, Anthracite Grey, White Satin 5 150mm SK150 English Oak, Anthracite Grey, White Satin

Chamfered Skirting Board



Ogee Architrave



Chamfered Architrave

Chamfered Architrave 15mm Code Size Length Pack qty Stillage qty Colours available ARC60 60mm - 5 - English Oak, Anthracite Grey, White Satin

Ogee Skirting Board Accessories

90 Degree Internal/External Corner Kit & Skirting In-Line Joint Moulding



Code	Size	Length	Pack qty	Stillage qty	Colours available
SK100CTEP2	100mm	-	2	-	English Oak, Anthracite Grey, White Satin
SK100CTIP4	100mm	-	4	-	English Oak, Anthracite Grey, White Satin
SK150CTEP2	150mm	-	2	-	English Oak, Anthracite Grey, White Satin
SK150CTIP4	150mm	_	4	-	English Oak, Anthracite Grey, White Satin
SK100J64	N/A	-	10	-	White, Anthracite Grey



Chamfered Skirting Board Accessories

90 Degree Internal/External Corner Kit

-



Code	Size	Length	Pack qty	Stillage qty	Colours available
SKC100CTEP2	100mm	-	2	-	English Oak, Anthracite Grey, White Satin
SKC100CTIP4	100mm	-	4	-	English Oak, Anthracite Grey, White Satin
SKC150CTEP2	150mm	-	2	-	English Oak, Anthracite Grey, White Satin
SKC150CTIP4	150mm	-	4	-	English Oak, Anthracite Grey, White Satin

Ogee Architrave Accessories

DIY Door Kit (Single Door Kit) & 90 Degree Architrave Trim Kit

٠





Code	Size	Length	Pack qty	Stillage qty	Colours available
AR60SDK	N/A	-	2 x 2.25m Architrave Lengths 1 x 1m Architrave Length 1 x Pack of Mouldings (Contains 4 x Internal Corner Pieces and 2 External Corner Trims)	-	English Oak, Anthracite Grey, White Satin
AR60K6	60mm	-	4 x Internal Corner Pieces 2 x External Corner Trims	-	English Oak, Anthracite Grey, White Satin
AR60K60	60mm	-	40 x Internal Corner Pieces 20 x External Corner Trims	-	English Oak, Anthracite Grey, White Satin

ARCHITRAVES AND SKIRTING

Quick and easy to install – no need for nailing, sanding or painting

- Simple wipe-clean surfaces will retain good-as-new appearance
- Suitable for use around windows, floors and more
- Manufactured from lead-free calcium organic PVC-U compound – for minimal environmental impact
- Designed for low-maintenance, long-life performance



ARCHITRAVES

Castellated Architrave

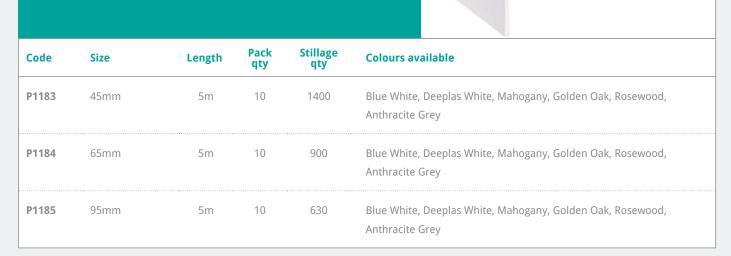
Castellated Architrave 6mm

Ideal for finishing interiors.




Flatback Architrave

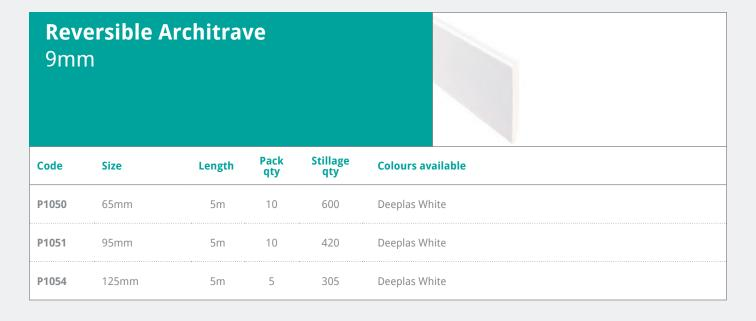
Flatback Architrave 6mm




Bullnose Architrave



Reversible Architrave



WINDOW ACCESSORIES



WINDOWS

Window Trims 47
Window Boards 51
Angles 53



WINDOW TRIMS

Precision-manufactured, easy-fit window trims

- Suitable for use around windows
- Robust components designed for long-life performance
- Manufactured from leadfree calcium organic PVC-U compound – for minimal environmental impact
- Improved sightlines that create a clean, quality finish
- Available in a choice of colours to suit all window profiles



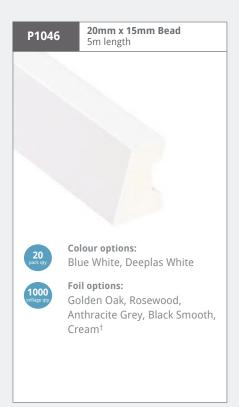
WINDOW TRIMS


Window Trims

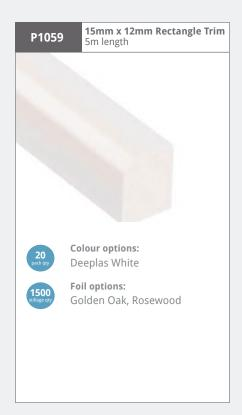





Window Trims













ANTHRACITE PVC-U SKIRTING. THE QUICKEST WAY TO GO GREY.



It seems everybody wants to go grey nowadays. So here's the quickest, easiest way to bring skirting boards and architrave bang up to date: New Roomline in Anthracite Grey.

Just as simple as the rest of the Roomline PVC-U skirting and architrave range (No cutting or mitring - it just slots together and glues straight onto the wall), it means you've got even more to offer style conscious customers.

And because it's so fast to fit, it means you can be finished and on to your next job in no time.

WINDOW BOARDS

Easy-to-handle boards make fitting quick and simple


- Long-life, hard-wearing laminate surface to protect against scratches, fading and water
- Robust, heavy-duty wood fibre laminate profile provides a rigid, sturdy base
- Window board base material made with wood fibres
- Easy-to-handle boards make fitting quick and simple
- Full range of colour-matched end caps and joiners for a high-quality installation and professional finish



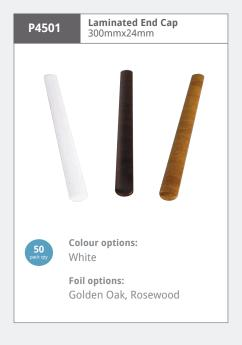
WINDOW BOARDS

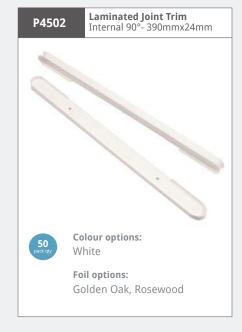
Windows Boards and Accessories

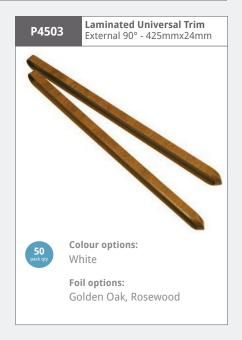
Windows Boards 40mm



Code	Size	Length	Pack qty	Stillage qty	Colours available
P4515	150mm x 40mm	5m	1	-	White, Golden Oak [†] , Rosewood [†]
P4518	180mm x 40mm	5m	1	-	White, Golden Oak [†] , Rosewood [†]
P4520	200mm x 40mm	5m	1	-	White, Golden Oak, Rosewood
P4522	225mm x 40mm	5m	1	-	White, Golden Oak [†] , Rosewood [†]
P4525	250mm x 40mm	5m	1	-	White, Golden Oak, Rosewood
P4530	300mm x 40mm	5m	1	-	White, Golden Oak [†] , Rosewood [†]
P4560	600mm x 40mm	5m	1	-	White, Golden Oak [†] , Rosewood [†]
P4590	900mm x 40mm	5m	1	-	White [†] , Golden Oak [†] , Rosewood [†]

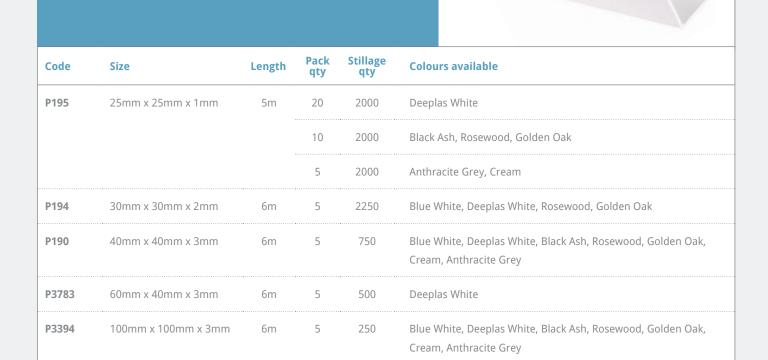






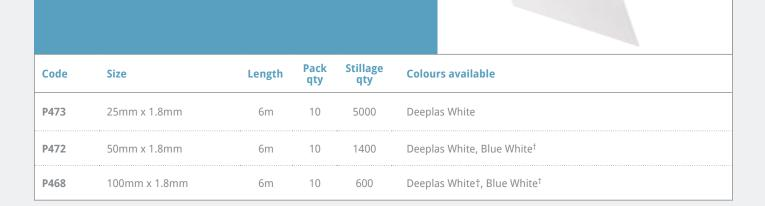
Standard Angles

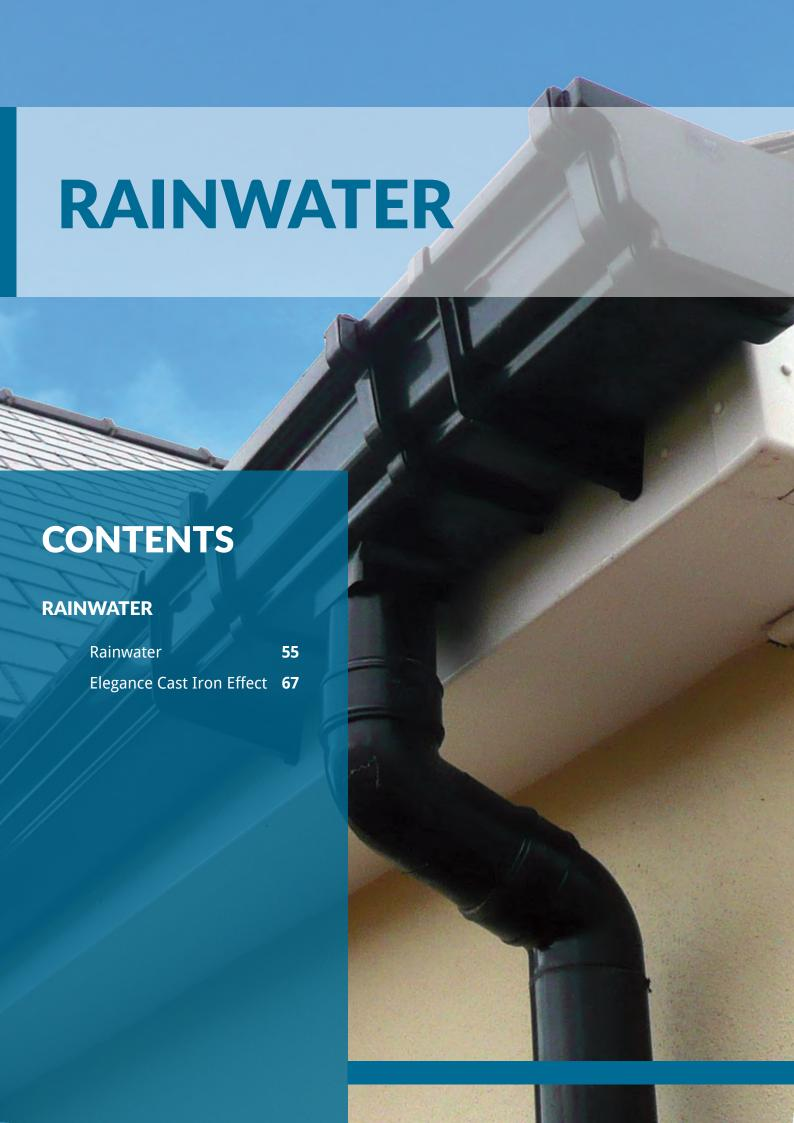
Standard Angles



Variable Angles

Variable Angles





RAINWATER

High-quality rainwater systems, ideal for small and large scale projects

- Suitable for both domestic and commercial applications, we offer a range of guttering options
- High-capacity gutters and downpipes available, suited for larger commercial buildings
- Available in 7 building's styles and a decorative cast iron effect



Square-Line Rainwater System - 114 x 59mm

Square-Line Rainwater System (114mm)

The square-line rainwater system has an easy clip design with rounded ends to ensure simple installation. The system is suited to residential applications, and is compatible with many other existing systems.

Code	Description	Pack qty	WH White	BK Black	BN Brown	Colours CB Clay Brown	A Anthracite Grey	GR Grey	GLV Galvanised
RWSG2	2m Gutter	5	•	•	†	†	-	-	-
RWSG4	4m Gutter	5	•	•	†	†	-	-	-
RWSU1	Union Bracket	30	•	•	†	†	-	-	-
RWSA1	90° Angle	20	•	•	†	†	-	-	-
RWSA2	135° Angle	20	•	•	†	†	-	-	-
RWSFB1	Fascia Bracket	100	•	•	†	†	-	-	-
RWSE1	External Stop End	20	•	•	†	†	-	-	-
RWSE2	Internal Stop End	20	•	•	†	†	-	-	-
RWSFB2	Top Hung Fascia Bracket	50	•	•	†	†	-	-	-
RWSO1	Running Outlet	20	•	•	†	†	-	-	-
RWSO2	Stop End Outlet	20	•	•	†	†	-	-	-

† Made To Order

Colour In Stock

- Colour Not Available

Half-Round Rainwater System - 114 x 51mm

Half-Round Rainwater System (112mm)

The half-round rainwater system has an easy-clip design with rounded ends ensuring simple installation. The system is suited to residential applications, and is compatible with many other existing systems

	Code	Description	Pack qty	WH White	BK Black	BN Brown	Colours CB Clay Brown	A Anthracite Grey	GR Grey	GLV Galvanised
	RWG2	2m Gutter	5	•	•	†	-	•	†	-
	RWG4	4m Gutter	5	•	•	Ť	-	•	†	-
()	RWU1*	Union Bracket	30	•	•	†	-	•	†	-
	RWA1*	90° Angle	20	•	•	†	-	•	†	-
	RWA2*	135° Angle	20	•	•	†	-	•	t	-
	RWFB1*	Fascia Bracket	100	•	•	†	-	•	t	-
	RWE1*	External Stop End	20	•	•	†	-	•	†	-
	RWE2*	Internal Stop End	20	•	•	†	-	•	†	-
	RWO1*	Running Outlet	20	•	•	†	-	•	†	-
	RWO2*	Stop End Outlet	20	•	•	†	-	•	†	-

^{*} Please note: Pack quantities on grey will vary

Universal Plus Rainwater System (128mm)

Universal Plus Rainwater System (128mm)

This system is ideal for use on larger residential buildings, smaller commercial premises and conservatory roof applications, as the system is sturdier due to the thick gutter extrusion.

							Colour			
	Code	Description	Pack qty	WH White	BK Black	BN Brown	CB Clay Brown	A Anthracite Grey	GR Grey	GLV Galvanised
	RWKG4	4m Gutter	5	•	•	†	t	-	-	-
V	RWKA1	External Angle 90°	10	•	•	†	†	-	-	-
	RWKA2	External Angle 135°	10	•	•	†	†	-	-	-
	RWKA3	Internal Angle 90°	10	•	•	†	†	-	-	-
	RWKA4	External Angle 150°	10	•	•	†	†	-	-	-
	RWKA5	Internal Angle 135°	10	•	•	†	†	-	-	-
	RWKO1	Running Outlet	10	•	•	†	t	-	-	-
	RWKO2	Stop End Outlet RH	10	•	•	†	†	-	-	-
	RWKO3	Stop End Outlet LH	10	•	•	†	†	-	-	-
Ü	RWKU1	Union Bracket	10	•	•	†	†	-	-	-

† Made To Order • Colour In Stock

- Colour Not Available

Universal Plus Rainwater System (128mm)

Universal Plus Rainwater System (128mm) Continued

This system is ideal for use on larger residential buildings, smaller commercial premises and conservatory roof applications, as the system is sturdier due to the thick gutter extrusion.

	_		Colours								
	Code	Description	Pack qty	WH White	BK Black	BN Brown	CB Clay Brown	A Anthracite Grey	GR Grey	GLV Galvanised	
connects to square	RWKD6	UP TO SQ Adaptor LH	1	•	•	†	†	-	-	-	
connects to square	RWKD7	UP TO SQ Adaptor RH	1	•	•	†	†	-	-	-	
connects to half	RWKD8	UP TO HR Adaptor LH	1	•	•	†	†	-	-	-	
connects to half	RWKD9	UP TO HR Adaptor RH	1	•	•	†	†	-	-	-	
	RWKFB1	Fascia Bracket	25	•	•	†	Ť	-	-	-	
	RWKFB2	Top Hung Fascia Bracket	25	•	•	†	†	-	-	-	
	RWKE1	External Stop End RH	10	•	•	†	†	-	-	-	
	RWKE2	External Stop End LH	10	•	•	†	†	-	-	-	

Universal XL Rainwater System (114mm)

Universal XL Rainwater System (114mm)

This system is ideal for properties with large roof areas such as terraced / community housing and light commercial buildings.

	Code	Description	Pack	WH	BK Black	BN	Colours CB Clay Brown	A Anthracite Grey	GR	GLV Galvanised
			qty	White	Black	Brown	Brown	Grey	Grey	Galvanised
	RWXG4	4m Gutter	5	•	•	†	-	•	-	-
IJ	RWXU1	Union Bracket	10	•	•	†	-	•	-	-
	RWXFB1	Fascia Bracket	40	•	•	†	-	•	-	-
	RWXO1	Running Outlet	10	•	•	†	-	•	-	-
	RWXA1	90° Angle	10	•	•	Ť	-	•	-	-
	RWXA2	135° Angle	10	•	•	†	-	•	-	-
J	RWXE1	External Stop End	10	•	•	†	-	•	-	-
	RWXE2	Internal Stop End	10	•	•	†	-	•	-	-

^{*} Please note: Pack quantities on grey will vary

Square Rainwater System (65mm)

Square Rainwater System (65mm)

The square line downpipe has an easy to clip design with rounded ends to ensure simple installation. The system is suited to residential application and is compatible with many other existing systems.

							Colour			
	Code	Description	Pack qty	WH White	BK Black	BN Brown	CB Clay Brown	A Anthracite Grey	GR Grey	GLV Galvanised
	RWSP25	2.5m Pipe	5	•	•	†	†	-	-	-
	RWSP4	4m Pipe	5	•	•	†	†	-	-	-
	RWSP55	5.5m Pipe	5	•	•	†	†	-	-	-
	RWSB1	90° Bend	30	•	•	†	†	-	-	-
	RWSB2	112° Offset Bend	30	•	•	†	†	-	-	-
	RWSB3	Shoe	30	•	•	†	†	-	-	-
	RWSS1	Pipe Socket	10	•	•	†	†	-	-	-
	RWSY1	112º Branch	10	•	•	†	†	-	-	-
	RWSC1	Pipe Clip	100	•	•	†	†	-	-	-
C	RWSC2	Pipe Clip (Flush)	100	•	•	†	•	-	-	-
	RWSC3	Single Fix Downpipe Clip	40	•	•	†	•	-	-	-

† Made To Order

• Colour In Stock

- Colour Not Available

Round Downpipe Rainwater System (68mm)

Round Downpipe Rainwater System (68mm)

The round downpipe has an easy to clip design with rounded ends ensuring simple installation. The system is suited to residential applications and is compatible with other existing systems.

	Colours									
	Code	Description	Pack qty	WH White	BK Black	BN Brown	CB Clay Brown	A Anthracite Grey	GR Grev	GLV Galvanised
	RWP25	2.5m Pipe	5	•	•	†	†	•	†	-
	RWP4	4m Pipe	5	•	•	†	†	•	†	-
	RWP55	5.5m Pipe	5	•	•	†	†	•	†	-
	RWB1*	90° Bend	30	•	•	†	†	•	†	-
-	RWB2*	112º Bend	30	•	•	†	†	•	†	-
8	RWB3*	Shoe	30	•	•	†	†	•	†	-
9	RWS1	Pipe Socket	10	•	•	†	†	•	†	-
þ	RWY1*	112º Branch	10	•	•	†	†	•	†	-
₹	RWC1*	Pipe Clip	100	•	•	†	†	•	†	-
6	RWC3*	Single Fix Downpipe Clip	40	•	•	†	†	•	†	-

^{*} Please note: Pack quantities on grey will vary

† Made To Order • Colour In Stock

- Colour Not Available

Adaptors

Adaptors										
	Code	Description	Pack qty	WH White	BK Black	BN Brown	Colour CB Clay Brown	s A Anthracite Grey	GR Grey	GLV Galvanised
	RWD2	Round Cast to Round PVC-U Adaptor	10	•	•	†	†	-	-	-
	RWD3	Round to Ogee Adaptor LH	10	•	•	†	Ť	-	-	-
	RWD4	Round to Ogee Adaptor RH	10	•	•	†	†	-	-	-
	RWSD1	Square to Round Adaptor	10	•	•	†	†	-	-	-
Ŷ	RWSD2	Square to Round Pipe	10	•	•	†	†	-	-	-
	RWSD3	Square to Ogee Adaptor LH (Not suitable for Universal Plus)	10	•	•	†	†	-	-	-
	RWSD4	Square to Ogee Adaptor RH (Not suitable for Universal Plus)	10	•	•	Ť	t	-	-	-

Brackets & Accessories

Brackets & Accessories

The system is suited to residential application and is compatible with many other existing systems.

						Colours			
Code	Description	Pack qty	WH White	BK Black	BN Brown	CB Clay Brown	A Anthracite Grey	GR Grey	GLV Galvanised
RWR1	Top Fix Rafter Bracket - Adjustable	10	-	-	-	-	-	-	•
RWR2	Slide Fix Rafter Bracket - Adjustable	10	-	-	-	-	-	-	•
RWH1*	Hopper	5	•	•	†	†	•	†	-
RWSB4	Adjustable Offset Bend	5	•	•	†	-	-	†	-
RWOB1BK	Balloon Guard	10	-	•	-	-	-	-	-
RWGG1	Gutter Guard 10 x 500mm lengths (Sold in packs of 10 lengths)	10	-	•	-	-	-	-	-

^{*} Please note: Pack quantities on grey will vary

Commercial Plus Rainwater System (150mm)

Commercial Plus Rainwater System (150mm)

Designed to handle large volumes of water with ease, as the outlet design encourages a vortex effect for greater water flow down the pipe. The Commercial Plus system is suited to commercial or large domestic housing projects.

							Coloui			
	Code	Description	Pack qty	WH White	BK Black	BN Brown	CB Clay Brown	A Anthracite Grey	GR Grev	GLV Galvanised
	RL601	4m Gutter	1	-	•	-	-	-	-	-
	RL603	90° Angle	1	-	•	-	-	-	-	-
3	RL607	External Stop End	1	-	•	-	-	-	-	-
	RL608	Internal Stop End	1	-	•	-	-	-	-	-
6	RL609	Fascia Bracket	10	-	•	-	-	-	-	-
1	RL605	Running Outlet	1	-	•	-	-	-	-	-
	RL602	Union Bracket	1	-	•	-	-	-	-	-

RAINWATER

Commercial Plus Rainwater System (150mm) Continued

Commerci	al Plus Rai	nwater System ((150n	nm) Cor	ntinued					
	Code	Description	Pack qty	WH White	BK Black	BN Brown	Colour CB Clay Brown	A Anthracite Grey	GR Grey	GLV Galvanised
	P430	3m Plain End Pipe	2	-	•	-		-	-	-
	SP430	3m Socket-ended Pipe	2	-	•	-	-	-	-	-
	SB403	135° Offset Bend Top	1	-	•	-	-	-	-	-
7	SB404	135° Offset Bend Bottom	1	-	•	-	-	-	-	-
7	RL428	Shoe	1	-	•	-	-	-	-	-
J	SC45	Pipe Clip	1	-	•	-	-	-	-	-
	RL140	Hopper	1	-	•	-	-	-	-	-

ELEGANCE CAST IRON EFFECT GUTTERING

A stylish range of guttering and downpipe products

- A decorative effect that combines the look of a traditional cast iron system
- Quick to install and ready to fit without the need for painting or protective coatings
- Reduced total installation cost.
 (No metal primer, spanners, paint, or disc cutters required)
- Durable and long-lasting finish without the need to apply corrosion control traditionally used with cast iron systems
- UV stabilised to protect against colour fade
- Lightweight construction for easy handling, assembly and installation
- Stylish and functional, making the range suitable for new build and residential projects



ELEGANCE CAST IRON EFFECT

Elegance Cast Iron Effect Polyflow (117mm x 75mm PVC-U)

Elegance Cast Iron Effect Polyflow (117mm X 75mm PVC-U)

	Code	Description	Pack qty
	CIRD501B	Polyflow 4m Gutter	1
W	CIRD502B	Union Bracket	1
	CIRD503B	90° Angle	1
	CIRD504B	135° Angle	1

	Code	Description	Pack qty
4	CIRD505B	Running Outlet	1
	CIRD507B	External Stop End	1
	CIRD508B	Internal Stop End	1
V	CIRD509B	Fascia Bracket	1

Elegance Cast Iron Effect Downpipe Systems (68mm PVC-U)

Elegance Cast Iron Effect Downpipe Systems (68nm PVC-U)

	Code	Description	Pack qty
	CIRP18BK	1.8m Downpipe	1
	CIRP25BK	2.5m Downpipe	1
	CIRP4BK	4m Downpipe	1
	CIRP55BK	5.5m Downpipe	1
	CIRB4BK	75mm Offset	1
6	CIRB5BK	150mm Offset	1
	CIRB6BK	305mm Offset	1
	CIRB7BK	Adjustable Offset Bend (0mm-500mm)	1
	CIRH1BK	Decorative Hopper	1
9	CIRS1BK	Pipe Socket	1

	Code	Description	Pack qty
		Shoe	1
	CIRB1BK		1
	CIRB2BK	112° Offset Bend	1
	CIDS1B	Shroud Fitting	1
•	CIDS2B	Shroud Bracket	1
	CIRY1BK		1
\mathcal{N}	CIRC1BK		1
N		Lugged Bracket	1
0	CILSC1B	Lug Screw Cap Kit	1

ELEGANCE CAST IRON EFFECT

Elegance Cast Iron Effect Ogee Notched (130mm x 170mm)

Elegance Cast Iron Effect Ogee Notched (130mm X 170mm)

	Code	Description	Pack qty
+	CIROG00B		1
		4m Notched Gutter	1
	CIROG02B	Gutter Union Bracket	1
U	CIROG09B	Gutter Fascia Bracket	1
	CIROG03B	90° External Gutter Angle	1
	CIROG13B	90° Internal Gutter Angle	1
	CIROG04B	135° External Gutter Angle	1
	CIROG14B	135° Internal Gutter Angle	1
	CIROG21B	150° External Gutter Angle	1

	Code	Description	Pack qty
4	CIROG05B	Gutter Running Outlet	1
	CIROG15B	Gutter Connector to Ogee Cast Iron LH	1
W	CIROG19B	Gutter Connector to Ogee Cast Iron RH	1
	CIROGO8B	Ogee Internal Left Hand Stop End	1
	CIROG18B	Ogee Internal Right Hand Stop End	1
	CIROG07B	External Left Hand Stop End	1
	CIROG17B	External Right Hand Stop End	1
T	CIRS231B	Running Outlet Adaptor	1
	CIRH720B	Running Outlet Extension	1

Elegance Cast Iron Effect Half Round (114mm)

Elegance Cast Iron Effect Half Round (114mm)

	Code	Description	Pack qty
	CIRG2BK	2m Gutter	1
	CIRG4BK	4m Gutter	1
	CIRU1BK	Union Bracket	1
	CIRA1BK	90° Angle	1
	CIRA2BK	135° Angle	1
	CIRO1BK	Running Outlet	1
	CIRO2BK	Stop End Outlet	1
U	CIRFB1BK	Fascia Bracket	1

	Code	Description	Pack qty
	CIRE1BK	External Stop End	1
	CIRE2BK	Internal Stop End	1
	CIRR116B	Plastic to Cast Iron Effect Adaptor (Half Round to Half Round)	1
	CIRR117B	Half Round to Cast Iron Effect Ogee LH	1
Contract of the second	CIRR118B	Half Round to Cast Iron Effect Ogee RH	1
<u></u>	RR111	Galvanised Metal Bracket (Fascia Bracket required)	1
1	RR114	Rise and Fall Bracket	1

TWINSON DECKING FROM DEEPLAS

ELEGANT, LONG-LASTING DECKING, WITH RESPECT FOR NATURE



FOR MORE INFORMATION CALL: 0800 988 7307

INTERESTED IN BECOMING A PREMIUM ROOFLINE INSTALLER?

FIND OUT MORE





Deeplas invites quality installers to become accredited installers

They must attend a training session at the dedicated Deeplas training centre, where they are shown how to fit our premium PVC-U products to exacting Deeplas standards.

After successfully completing the training, installers are awarded their accreditation, along with supporting marketing materials and samples.

If you require more information about our products or training facilities call our hotline on

0800 988 7305


SUPPORT LITERATURE

SYSTEM GUIDES



Roofline colours brochure

Code: 85006



Deeplas cladding range brochure

Code: 83480



Coastline cladding system guide

Code: 83520



SlateSkin system guide

Code: 83514



Rainwater brochure

Code: 83490



Deeplas internal panel brochure

Code: 83420



Window boards brochure

Code: 83450



Twinson premium cladding product guide

Code: 83303



Twinson decking product guide

Code: 82031

PRICE LIST



Deeplas composite fencing price list

Code: 83420



Roomline price list

Code: 83400



Skypod price list

Code: 83410



Equinox price list

Code: 83510

BROCHURES AVAILABLE

INSTALLATION GUIDES



Coastline cladding installation guide

Digital download



Embossed cladding systems installation guide

Digital download



Equinox installation guide

Digital download




Twinson premium cladding installation guide

Code: 83340



Skypod installation guide

Digital download



Twinson composite decking installation guide

Code: 83320



Deeplas roomline installation guide

Digital download



Deeplas composite fencing installation guide

Code: 83422

LEAFLETS



Installer scheme leaflet

Code: 83440




Deeplas technical application guide

Code: 83437

COLOUR OPTIONS














ACCREDITATIONS



GENERAL INFORMATION

This Product Guide supersedes all previous issues. We reserve the right to amend specification prices at any time without prior notice.

It is not our policy to accept returned goods. However, in exceptional circumstances we may consider acceptance but this must be pre-arranged and will in all cases attract a handling charge of 25%. The Customer will be liable for the full amount in the event of a cancellation of the order.

Due to our policy of consistent improvement, all drawings, photographs and technical details are subject to change without notice. The profiles and colours shown may differ slightly in shape, scale and/or colour.

ACCREDITATIONS



Assessment report number 10/4765

Deeplas Co-Extruded PVC-UE

Roofline System



Assessment report number 18/5534
Coastline Composite
Cladding



Assessment report number 10/4766

Deeplas Co-Extruded PVC-UE

Cladding System









GUARANTEES

White Deeplas building products are guaranteed for up to a maximum of 20-years.

White - for a period of 20-years from the date of original purchase, PVC-UE cellular profiles (series Deeplas®) shall not crack, swell or corrode;

Foiled - for a period of 10-years from the date of original purchase, the foil of PVC-UE cellular profiles (series Deeplas®) being exposed in climatological conditions corresponding to the UK and Ireland, will remain almost unchanged it being understood that the contrast corresponding to scale 4 on the grey scale according to ISO 105/A03 is not exceeded. A guarantee of 10-years for

foiled profile is available on request. Please visit the Deeplas website for further information. The aforementioned guarantees are only valid if the product has been handled and installed in accordance with the specifications detailed within the Technical Application Guidelines booklet.

Non-compliance of these recommendations invalidates any Deeplas warranty.



Your Deeplas Partner



To find out more about the Deeplas range call the Customer Care Team on **0800 988 7307** or visit **deeplas.co.uk**

Deeplas, Birchwood Way, Cotes Park Industrial Estate, Alfreton, Derbyshire DE55 4QQ